IT STARTS WITH YOU


#NOTTODAY



Sgt. Steven Blanco SES / Media – Midland

WHAT DO YOU DO?





WHAT ACTUALLY HAPPENS IN THE PERMIAN BASIN

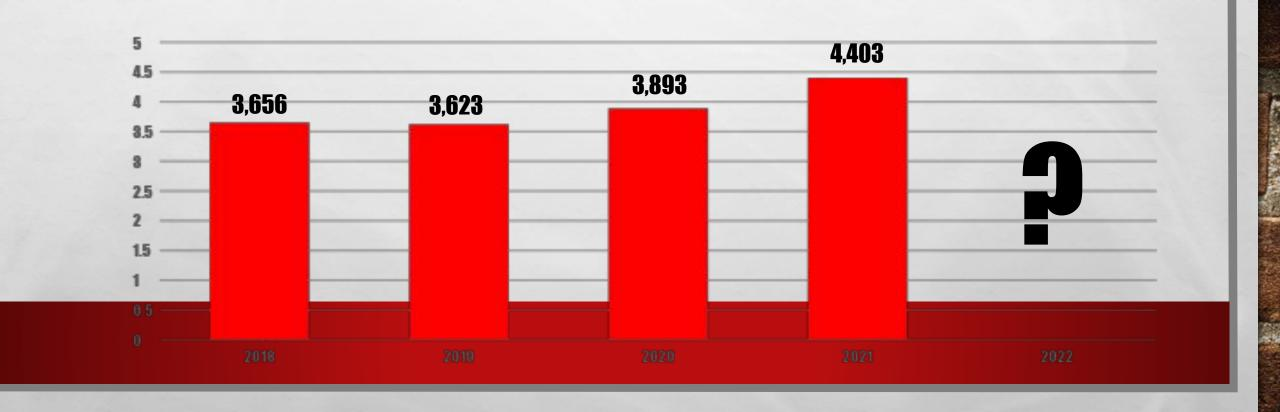
DAYTONA 500 FOR THE LAST 100 FEET THRU THE INTERSECTION

COST OF DRIVING ON TEXAS ROADWAYS



ANALYZING THE PAST FOUR YEARS, 2021 SHOWED TO BE THE DEADLIEST ON TEXAS ROADWAYS.

FATALITY CRASHES IN TEXAS 2018-2021



PRELIMINARY 2022 FATAL TRAFFIC STATS

- FATAL CRASH STATS ARE FOR THE SOLLOWING 17 COUNTIES: ANDREWS, BORDEN, CRANE, DAWSON, ECTOR, GAINES, GLASSCOCK, HOWARD, LOVING, MARTIN, MIDLAND, PECOS, REEVES, TERRELL, UPTON, WARD AND WINKLER
- TOTAL FATAL TRAFFIC CRASHES: 112
 - AVERAGE FATAL CRASH EVERY 3.25 DAYS
- TOTAL DEATHS: 138
 - AVERAGE AGE OF THE DECEASED 41 YEARS
- TOP THREE DEADLIEST MONTHS
 - DECEMBER: 18 FATAL CRASHES AVERAGE FATAL CRASH EVERY 1.72 DAYS
 - JUNE: 14 FATAL CRASHES AVERAGE FATAL CRASH EVERY 2.14 DAYS
 - **AUGUST: 13 FATAL CRASHES AVERAGE FATAL CRASH EVERY <u>2.38 DAYS</u>**

•NO SEATBEETS DEATHS: \$\frac{1}{3}2022 FATAL TRAFFIC STATS

- •INTERSECTION FATAL CRASHES: 30
- SPEEDING FATAL CRASHES: 11
- DISTRACTED DRIVING FATAL CRASHES: 28
- •WRONG SIDE OF ROAD FATAL CRASHES: 22
- PEDESTRIAN: 4

ALL OTHER (EQUIPMENT FAILURE, FATIGUE, RACING ETC.): 17

LET'S BREAK DOWN THE TYPES OF CRASHES IN THE PERMIAN BASIN 2018-2021

•INTERSECTION CRASHES – 4,133



- CMV CRASHES (10K + GVWR) 1,380
- FATALITIES 52



• SINGLE VEHICLE CRASHES - 1,368



•WORK ZONE CRASHES – 579



• HEAD ON CRASHES - 193





- DISTRACTED DRIVER
 CRASHES 750
- FATALITIES 11



IS THIS AN ACCIDENT?




















COMMERCIAL MOTOR VEHICLES



2022 CMV INSPECTIONS





a&I ANALYSIS & Enforcement Programs

Inspections Roadside Inspection Activity

This report is a breakdown of roadside inspection activity and can be filtered by fiscal or calendar year, carrier domicile, vehicle type, and geographic area covered. It displays Federal and State inspections on motor carriers in the last 5 years.

Data Source: FMCSA's Motor Carrier Management Information System (MCMIS) data snapshot as of 1/27/2023, including current year-to-date information for CY 2023. The data presented above are accurate as of this date but are subject to updates as new or additional information may be reported to MCMIS following the snapshot date.

Report Filters: Domicile - United States, Vehicle Type - All, Report Focus - Texas, Time Period - Calendar, Year - 2022

Activity Summary	CY 2022 (Texas)				CY 2022 (National)				
	Fed	State	Total	Pct of Total	Fed	State	Total	Pct of Total	State - National Percent Diff
Number of Inspections	8754	250318	259072	100,00%	32039	2730671	2762710	100,00%	
With No Violations	5731	74387	80118	30.92%	20013	1165237	1185250	42,90%	-27.92%
With Violations	3023	175931	178954	69.08%	12026	1565434	1577460	57.10%	20.98%
With OOS Violations	819	72492	73311	28,30%	3933	561683	565616	20,47%	38.22%
Number of Violations	7991	751304	759295	100,00%	36155	4616426	4652581	100.00%	
OOS Violations	1155	116059	117214	15,44%	5705	891579	897284	19,29%	-19.96%
Other Violations	6836	635245	642081	84.56%	30450	3724847	3755297	80.71%	4.77%

MOST COMMON CMV VIOLATIONS IN TEXAS

Report Filters: Domicile - United States, Vehicle Type - All, Report Focus - Texas, Violation Type - All, Time Period - Calendar, Year - 2022

Total number of Inspections: 259,072 Total number of Violations: 759,295 Total number of Out-of-Service (OOS) Violations: 117,214

	Violation Type Code		Violation Description	# of Inspection s	# of Violations	% of Total Violations	# of OOS Violations	00S Percent
1	393.9	Vehicle	Inoperable Required Lamp	58594	88741	14.78%	5288	5.96%
2	392.2RG	Other	State vehicle registration or License Plate violation	32838	45570	54.9%	18	0.04%
3	396.17C	Vehicle	Operating a CMV without proof of a periodic inspection	22530	30067	5.01%	0	0%
4	393.78	Vehicle	Windshield wipers inoperative/defective	27218	28118	4.68%	14	0.05%
5	393.47E	Vehicle	Clamp or Roto type brake out-of-adjustment		26187	4.36%	0	0%
6	393.9TS	Vehicle	Inoperative turn signal		21141	3.52%	6645	31.43%
7	392.2W	Other	Excessive Weight violation		19733	23.77%	32	0.16%
8	393.95A	Vehicle	No/discharged/unsecured fire extinguisher	18780	18793	3.13%	0	0%
9	393.75C	Vehicle	Tire-other tread depth less than 2/32 of inch measured in a major tread groove	12711	17277	2.88%	912	5.28%
10	396.5B	Vehicle	Oil and/or grease leak		16856	2.81%	17	0.1%
11	393.53B	Vehicle	CMV manufactured after 10/19/94 has an automatic airbrake adjustment system that fails to compensate for wear	15046	1 5959	2.66%	0	0%
12	393.11	Vehicle	No or defective lighting devices or reflective material as required		1 4972	2.49%	359	2.4%
13	393.75A3	Vehicle	Tire-flat and/or audible air leak		1 4859	2.48%	13539	91.12%
14	396.3A1	Vehicle	Inspection, repair and maintenance of parts and accessories		14412	2.4%	1519	10.54%
15	393.48A	Vehicle	Inoperative/defective brakes	7322	13175	2.19%	946	7.18%
16	390.21 A	Other	Not marked in accordance with regulations	11174	1 2351	14.88%	0	0%
17	393.11TL	Vehicle	Truck-Tractor lower rear mud flaps retroreflective sheeting / reflex reflective material requirements for vehicles manufactured after July 1997	11762	11790	1.96%	0	0%
18	393.9H	Vehicle	Inoperable head lamps	11259	11367	1,89%	38	0.33%
19	383.23A2	Driver	Operating a CMV without a CDL	11276	11342	16.41%	11311	99.73%
20	396. 3A1BOS	Vehicle	Brakes Out Of Service: The number of defective brakes is equal to or greater than 20 percent of the service brakes on the vehicle or combination	10136	10136	1.69%	10136	100%

I will NOT speed Today! I will NOT drive tired Today! I will NOT drive distracted Today! I will NOT put my life or other lives in danger Today!



"THAT'S ALL FOLKS"

SGT. STEVEN BLANCO
STEVEN.BLANCO@DPS.TEXAS.GOV